What makes a resilient neighborhood? Lessons from 100 Resilient Cities Program and beyond





Flooding in Mandalay, Myanmar

A city's ability to maintain essential functions is threatened by both **acute shocks** and **chronic stresses**.

100 Resilient Cities slide

Abandoned Steel Mill in Pittsburgh, USA

Austerity riots in Athens Greece

Sudden shocks or on-going stresses can lead to social breakdown, physical collapse, or economic decline.

ANAFOPEYETAI H ETNOMEYET TIZ EPFAZIMEZ HMEPEZ & OPE TIAHN XPHM/AHZ ET E

100 Resilien, Cities slide

100 Resilient Cities Definition

URBAN RESILIENCE Is the capacity of individuals, communities, institutions, businesses, and systems within a city to survive, adapt, and grow no matter what kinds of chronic stresses and acute shocks they experience. HOLO CLERICI .

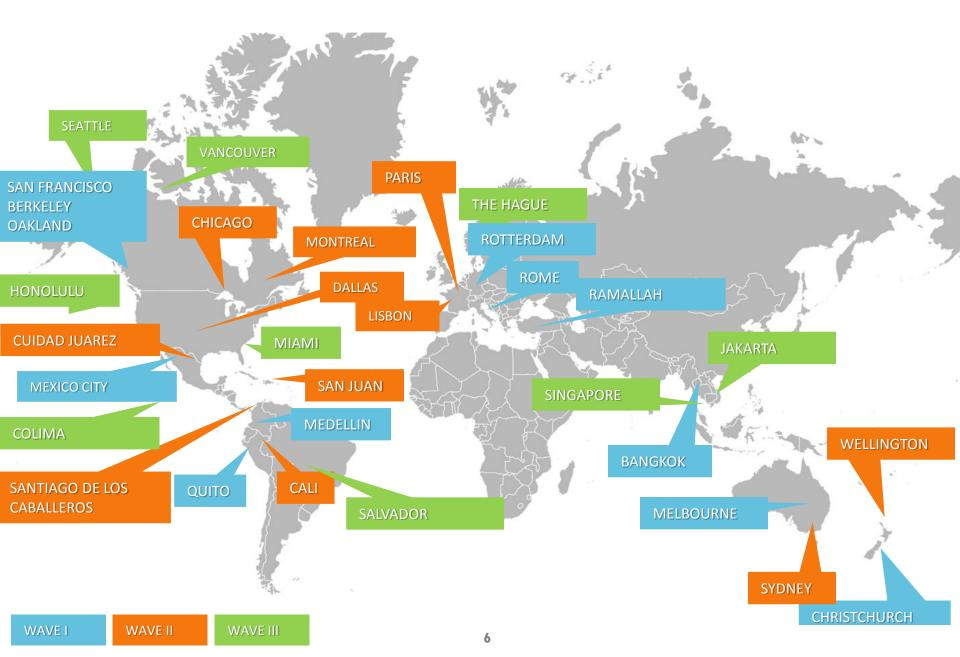
100 Resilient Cities: Member Cities

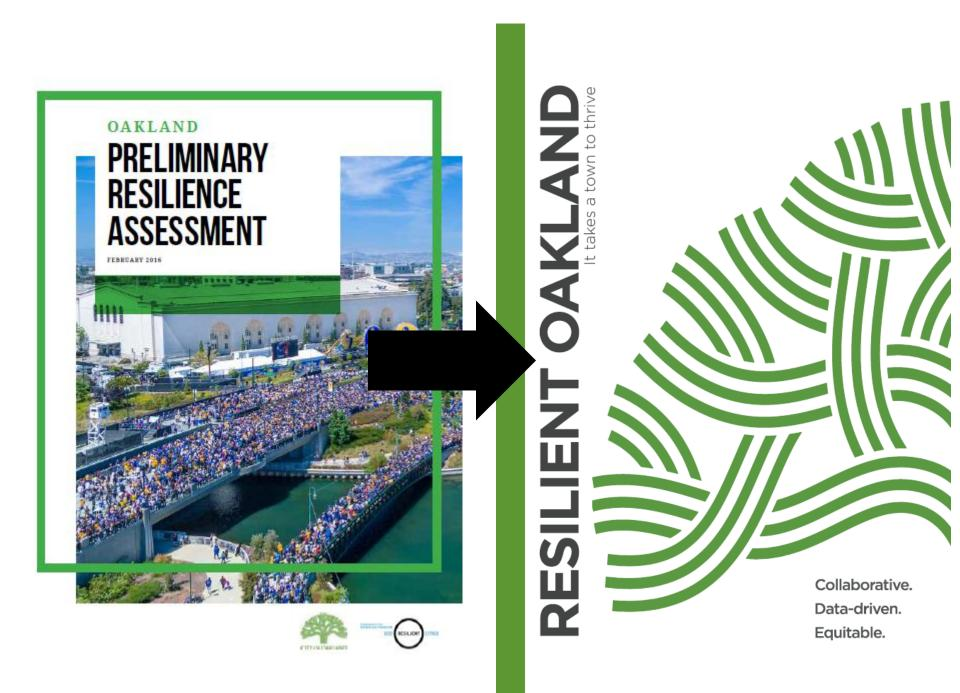
100RC selected its first group of 31 cities in December 2013, and announced the final 37 cities of the cohort in May 2016. 100 member cities span 49 countries and 27 languages.

ROUND ONE CITIES
ROUND TWO CITIES
ROUND THREE CITIES

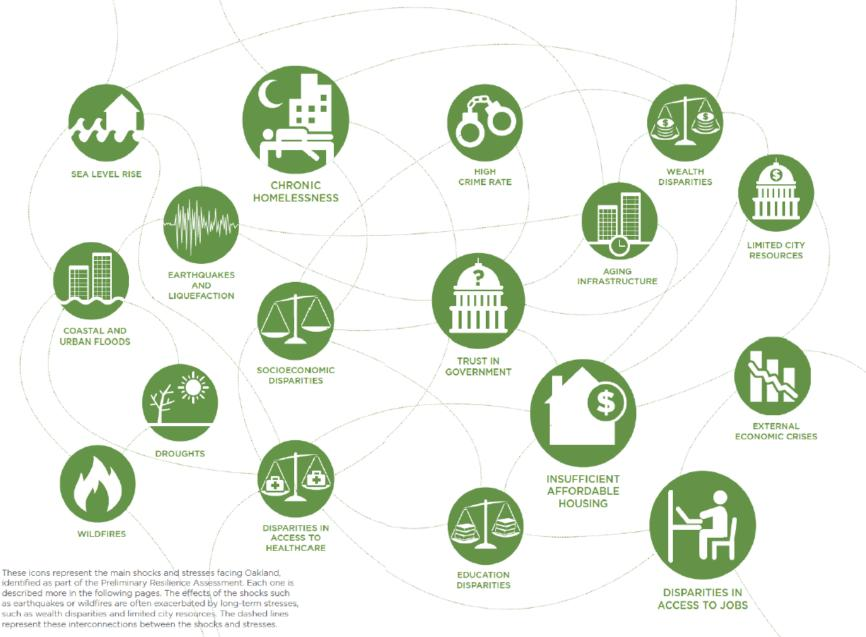
100 RESILIENT CITIES

100RC: Cities AECOM is supporting





City of Oakland: Resilience Challenges



Resilient Oakland

THEME 1: BUILD A MORE TRUSTWORTHY AND RESPONSIVE GOVERNMENT

GOALS:



Design equitable and measurable community engagement

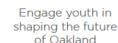


government





Apply data-driven principles to inform decision-making



THEME 2: STAY ROOTED AND THRIVE

GOALS:



Increase economic security



Promote safe and healthy neighborhoods

Increase affordable housing stock

THEME 3: BUILD A MORE VIBRANT AND CONNECTED OAKLAND

GOALS:



Reduce current and future climate and seismic risks



Promote urban greening for neighborhoods most in need



Maximize value of collective infrastructure investments

City of Oakland: Resilience Goals



CDMX: Resilience Strategy

SHOCKS FACING CDMX

SOCIAL CONFLICTS

Political and social hotspot of the country. Frequent demonstrations.



LANDSLIDES

Urban sprawl and illegal settlements in high vulnerable areas for landslides.



EARTHQUAKES

High seismic activity + geological characteristics + subsidence = high seismic vulnerability.



FLOODS

Extreme rain events during the rainy season in a valley with closed basin and low infiltration and drainage capacity.

STRESSES FACING CDMX

URBAN EXPANSION

42% population growth and 25% city's surface expansion from 1980 to 2010. (Fundación IDEA, 2014)



SOCIAL INEQUALITY & POVERTY

28.4% population are `considered under the poverty line and there is a high inequality (Gini of 0.52). (CONEVAL, 2010, 2014)



WATER

32% of the population suffers water scarcity. 41.4% of the water is loss in leakages. (SACMEX, 2014)

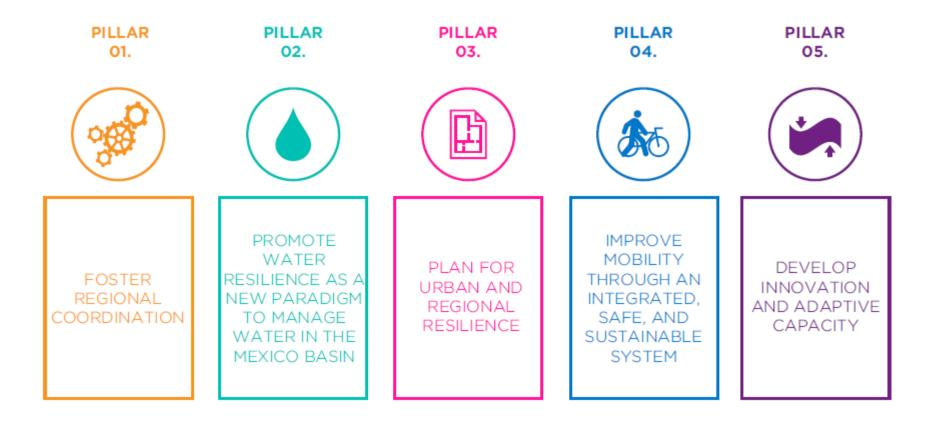


MOBILITY

30% trips on private cars account for 85% of the public space. (SEMOVI, 2014)

VULNERABLE GROUPS & COMMUNITIES BUILDING RESILIENT COMMUNITIES AT SPECIFIC SPATIAL AREAS OF THE CITY

EDUCATION & COMUNICATION



3 RESILIENT URBAN AND LAND USE PLANNING


How to build resilience through urban and land use planning in light of the main stresses and shocks that the city is facing?

RESEARCH TOPICS:

- Mainstream a resilience lens in the General Program of Urban Development (2015-2030).
- Integration of a resilience lens in strategic management areas: e.g. Xochimilco, Airport, City of Health.
- Mechanisms that support building resilience in conservation areas.

CHALLENGES:

- Integrating urban and environmental planning.
- Access to critical data such as the Risk Atlas.
- Addressing spatial inequalities.
- Designing a robust and cost-effective monitoring and verification system



PIER 70 SUSTAINABILITY PLAN

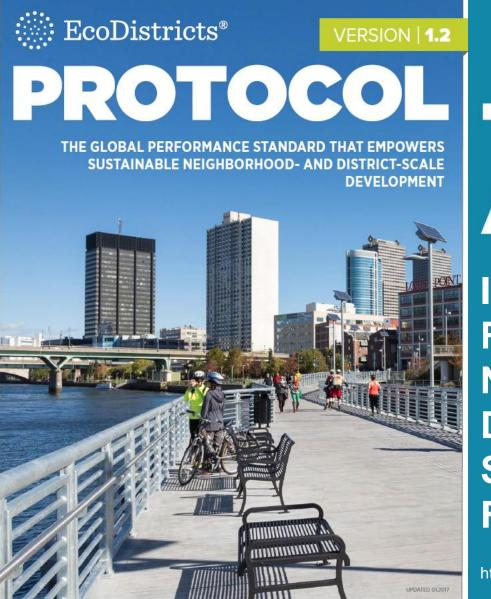


Site Plan





Alignment with EcoDistrict Protocol



TAKE ACTION

Internationally Recognized Neighborhood/ District Sustainability Framework

http://ecodistricts.org/

CALL ON **visionary city makers** READY TO **disrupt** THE STATUS QUO.



Ecodistricts Imperatives

EQUITY

All people have the **opportunity** to participate, reach their full potential, and **thrive**.

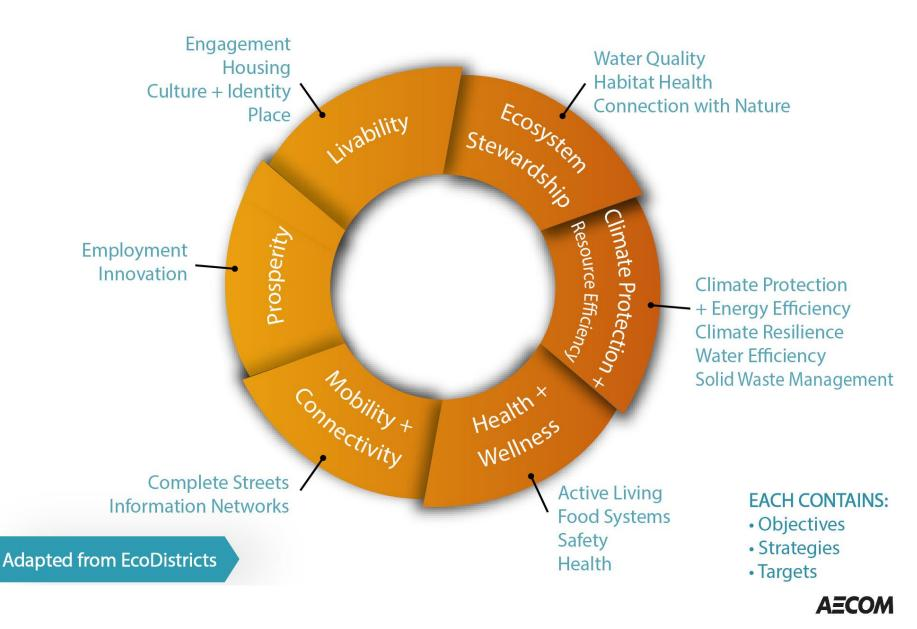
RESILIENCE

Consider how to **prepare** your community for social, technological, economic, environmental, and/or political disruptions and their impacts on health and wellbeing.

CLIMATE

Investments must strive to **minimize ecological impact**, minimize energy and water resource demands, and achieve **carbon neutrality** and beyond.

Plan Structure – Ecodistricts Priority Areas



Plan Structure

APPLYING THE PROTOCOL MEANS TAKING ACTION IN THE FOLLOWING FOUR AREAS — THE FUNDAMENTALS OF SUSTAINABILITY:



An unwavering commitment to comprehensively address equity, resilience, and climate protection. Building a collaborative governance strategy to power the district.

A comprehensive, performance-based action plan. Transparent and rigorous reporting to measure impact.

Livability: Example Objectives

► Engagement


 Facilitate early and meaningful engagement through years of extensive outreach and continuing with 6 events a year

►<u>Housing</u>

 Create accessible, affordable, and adaptable housing with providing 30% affordable housing and 50% or more as rental

Culture & Identity

 Interpret and celebrate places of cultural and historical significance through reusing multiple historic buildings and having a range of business and industry types on site



AECOM

URBAN RESILIENCE Is the capacity of individuals, communities, institutions, businesses, and systems within a city to survive, adapt, and grow no matter what kinds of chronic stresses and acute shocks they experience. HOLD CLERICI.

Thank you!

www.100resilientcities.org www.ecodistricts.org

<u>claire.bonham-carter@aecom.com</u> <u>www.aecom.com/cities</u>

